JVC

HR-D870 & HR-D970

Power Supply and Parts List

Note: Schematic has been stitched together For easy viewing.

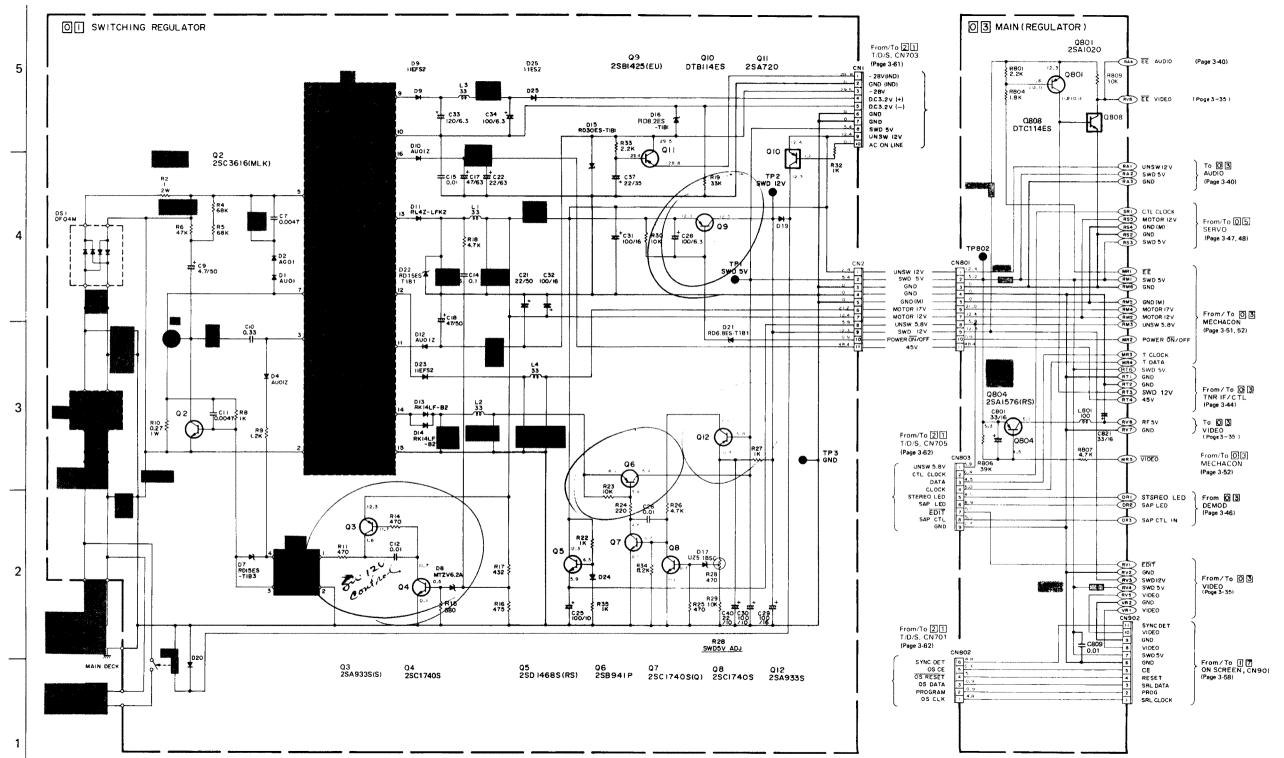
2 cropped pages at end allow for easy printing of larger schematic.

My thanks to Frank for the info on the JVC power supply, And Paul Allen for this scan. The problem was C33, the ESR checked good in circuit, but when I

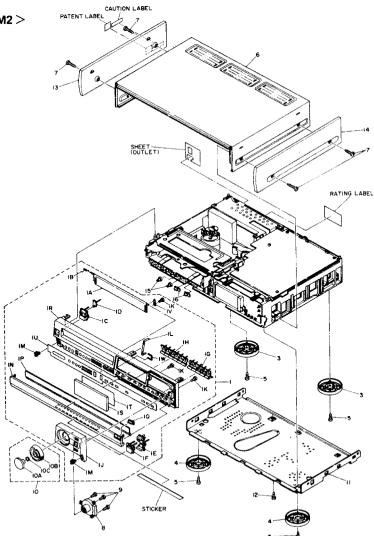
The problem was C33, the ESR checked good in circuit, but when i removed it , the capacitance was bad. Once again thanks.. Lou

A Technical Connections Publication.....

JVC_HRD870-970_Power_Supply.pdf



4.2 CABINET ASSEMBLY < M2 >



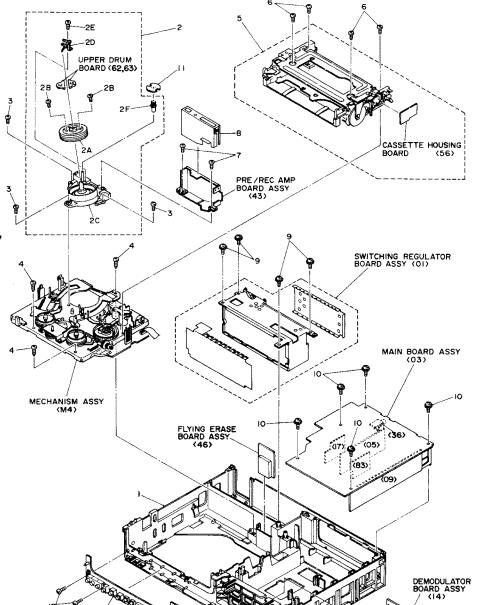
#∆ REF No.	PART No.	PART NAME, DESCRIPTION	#∆ REF No.	PART No.	PART NAME, DESCRIPTION
***********			∆ 1R	PQ10875-8-8	FRONT PANEL
	CARINET	ASSEMBLY <m2></m2>	18	PQ32949-1-2	DISPLAY WINDOW
	CABINE! AGGEMBE! \m2>			PQ32950-4	FILTER
			1U	PQ21098-1-2	PLATE(PROG.)
1	PQ10874J-13	FRONT PANEL ASSY,D970(CANADA)	1V	PQ44389	BRACKET
1	PQ10874K-15	FRONT PANEL ASSY, D960(USA)	1W	PQ44563	BRACKET
1	PQ10874J-15	FRONT PANEL ASSY,D970(USA)	3	PQ33012B	FOOT ASSY,X2
1 A	PQ20858-7	CASSETTE DOOR	4	PQ33013-2	FOOT(1), X2
1B	PQ43628-1-1	TORSION SPRING	5	SDSF3010Z	SCREW,X4 FOR FOOT
1C	PQ32948-7	BUTTON(POWER)	∆ 6	PQ10877-10	TOP COVER, D960 (USA)
1D	PQ32955	INDICATOR(POWER)	∆ 6	PQ10877-9	TOP COVER, D970 (USA/CANADA)
1E	PQ32951-2	BUTTON(PLAY)	7	PQ43827	SPECIAL SCREW,X4,D960 (USA)
1F	PQ32952-2	BUTTON(PAUSE)	7	PQ43930	SPECIAL SCREW,X4,D970(USA/CANADA
1G	PQ20856-5	BUTTON(1)	8	PEME0757	JOG SHUTTLE ASSY
1H	PQ20857-7	BUTTON(2)	9	SDSF2608Z	SCREW,X3 FOR JOG SHUTTLE ASSY
1J	PQ20853-2	COVER(FRONT)	10	PQ44273B	KNOB ASS' Y
1K	SDSF2005Z	SCREW,X3	10A	PQ32953-2	KNOB(SHUTTLE)
1L	PQ32964	EARTH PLATE	10B	PQ32954-2	KNOB(JOG)
1 M	PU60109	CATCHER,X2	10C	PQ44561	RING
1N	PQ10879-9	DOOR, D960(USA)			
1N	PQ11030	DOOR, D970(USA)	∆ 11	PQ10878	BOTTOM COVER
1N	PQ11030-1-1	DOOR, D970(USA)	12	SDSF3010Z	SCREW,FOR BOTTOM COVER
1P	PQ21105-1-1	PLATE(DOOR), D970U(USA, CANADA)	13	PQ10921A	SIDE PANEL(L), D970 (USA/CANADA)
1P	PQ20855-8	PLATE(DOOR), D960(USA)	14	PQ10922A	SIDE PANEL(R),D970(USA/CANADA)
1Q	PQ44775	KNOB(DOOR), D970(USA/CANADA)	15	PQ44257	KNOB(VOLUME),X2

16

PQ33137

KNOB(SLIDE),X2

4.3 CHASSIS ASSEMBLY < M3 >



BEWARE OF BOGUS PARTS

Parts that do not meet specifications may cause trouble in regard to safety and performance. We recommend that genuine JVC parts be used.

2E

SDSG2606Z

SCREW

# <u>∧</u> REF N	No. PART No.	PART NAME, DESCRIPTION	#AREF No	o. PART No.	PART NAME, DESCRIPTION
**************************************			2F	PDM4226A	ROLLER ASSY
			3	SPST2610Z	SCREW,X3,FOR DRUM
			4	PQ43831	SPECIAL SCREW,X3,FOR MECHANISM
	OHAGGIG	ASSEMBLY WIS	5	PUS29183B-7	CASSETTE HOUSING ASSY
			6	SPST2608Z	SCREW,X4,FOR CASSETTE HOUSING
				or SDST2608Z	SCREW,X4,FOR CASSETTE HOUSING
∆ 1	PQ10876-2-11	BOTTOM CHASSIS	7	SDSG2606Z	SCREW,X2,FOR PRE/REC
<u>∆</u> .	PDV2201A	DRUM ASSY	8	PQ33002-1-3	SHIELD CASE(2),FOR PRE/REC
2A	PDM2083G-8	UPPER DRUM ASSY	9	GPSF2610Z	SCREW,X4,FOR SW REG
2B	PDM4165A	DRUM SCREW ASSY,X2	10	GPSF2610Z	SCREW,X5,FOR MAIN
2C	PDM2138B	LOWER DRUM MOTOR ASSY			
2D	PDM4229A-1	BRUSH ASSY	11	PQ44230	INERTIA PLATE
		2110011 11001		00000000	

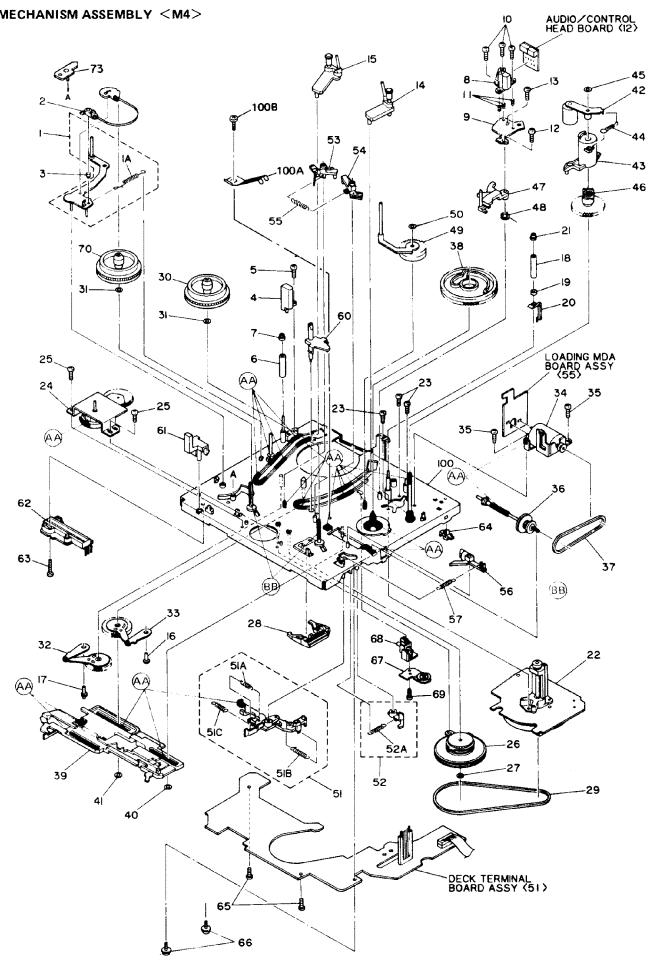
12

SDSF2608Z

SCREW, X2

TIMER/DISPLAY/SWITCH BOARD ASSY (21)

SWITCH JÁCK BOARD ASSY



		PART NAME, DESCRIPTION	#A HEF	No. PART No.	PART NAME, DESCRIPTION
<*************************************			36	PQ43548A-3	WORM CLUTCH ASSY
			37 ·	✓ PQM30003-23	BELT(LOADING)
	MECHANISM	ASSEMBLY < M4>	38	✓PQ20822-2-4	CONTROL CAM
	MECHANISM	ASSEMBL! \MIT/	39	PQ44326A-3	PLATE ASSY
			40	PQM30017-12	SLIT WASHER
1	PQ43497E-8	TENSION ARM ASSY	41	PQM30017-8	SLIT WASHER
1A	PQ43500	TENSION SPRING	42	PQ43921B	PINCH ROLLER ARM ASSY
2	PQ43501B	TENSION BAND ASSY	43	PQ32415	PINCH ROLLER PRESS LEV
3	PQ43503-1-4	ADJUST PIN	44	PQM30001-233	TENSION SPRING
4	PU60616	FULL ERASE HEAD	45	PQM30017-12	SLIT WASHER
5	SDSF2614Z	SCREW	46	PQ32416-2	PINCH ROLLER CAM
6	PQ43505-1-1	ROLLER	47	PQ43567A-8	GUIDE ARM ASSY
o 7	PQ43506	GUIDE POLE CAP	48	PQ43569-1-3	TORSION SPRING
8	PU60617	AUDIO/CONTROL HEAD	49	PQ43570A	HALF LOADING GEAR ASS
		HEAD BASE	50	PQM30017-12	SLIT WASHER
9	PQ43509 PQ43687A	SPECIAL SCREW,X3			
10	PQ43087A	SPECIAL SCHEW,AS	51	PQ43575A-5	C.LEVER ASSY
4.4	DOMESTICA 102	COMPDESSION SEDING YS	51A	PQM30001-273	T.SPRING
11	PQM30002-192	COMPRESSION SPRING,X3	51B	PQM30001-237	TENSION SPRING
12	SPSP2606Z	SCREW	51C	PQM30001-274	T.SPRING
13	SPSF2608M	SCREW	52	PQ43578A-2	HOOK ASSY
14	PU61103-2	POLE BASE ASSY(TU)	52A	PQM30001-238	TENSION SPRING
15	PU61151-2	POLE BASE ASSY(SUPPLY)	53	PQ43581A-6	MAIN BRAKE ASSY (SUPP
16	PQ43524	STOPPER	54	PQ43582A-2	MAIN BRAKE ASSY (TAKE-
17	PQ43525	STOPPER 2	55	PQM30001-251	TENSION SPRING
18	PQ43526-1-3	TAPE GUIDE	56	PQ43583A	SUB BRAKE ASSY (TAKE-U
19	PQ43670-1-1	GUIDE FLANGE	57	PQM30001-298	TENSION SPRING
20	PQ43675	TAPE GUARD	60	PU60621-1-2	LED HOLDER(INC D1)
21	PQ43506	GUIDE POLE CAP	61	PU60624-1-4	REC SAFETY SWITCH(S2)
22	PU61003	CAPSTAN MOTOR	62	PU60973	SLIDE SWITCH(S3)
23	SPSG2608Z	SCREW,X3	63	SDSF2614Z	SCREW
24	PU61004-1-3	IDLER GEAR UNIT	64	PQ32516	PWB HOLDER
25	SPST2606Z	SCREW,X2	65	SDST2616Z	SCREW,X2
26	PU61005-1-4	CLUTCH UNIT	66	GPSF2608Z	SCREW,X2
27	PQM30017-8	SLIT WASHER	67	PQ43912A-5	PULLEY ARM ASSY
28	PQ43532A-1	CHANGE LEVER ASSY	68	PQ32882	PULLEY BASE
29	PU61006	TIMING BELT	69	SDSF2608Z	SCREW
30	PU60858	REEL DISK (TAKE-UP)	70	PU60859	REEL DISK (SUPPLY)
31	PQM30018-54	SPACER,X2	73	PQ44246	TENSION BRACKET 3
32	PQ43537A	LOADING ARM ASSY (SUPPLY)			· · · ·
33	PQ43542B	LOADING ARM ASSY (TAKE-UP)	100	PQ20650C-18	MAIN DECK ASSY
34	PQ43676B-5	MODE MOTOR ASSY	100A		EARTH PLATE
	or PQ43676C	MODE MOTOR ASSY	100A		SCREW
35	SPST2606Z	SCREW,X2	1008	01 0120042	CONET

