V Series Power & Line Voltage Select Slide Switches

Features/Benefits

- Ratings up to 10 AMPS
- Snap-in panel and PC mounting
- Actuators with screwdriver slot
- Quick connect terminals available
- RoHS compliant



Typical Applications

Appliances



Specifications

CONTACT RATING: 10 GPA @ 125 V AC 50/60 Hz T85; 5 GPA @ 250 V AC 50/60 Hz T85; 2 (0.5)A @ 250 VAC 50/60 Hz T85; 4RA @ 30 VDC T85

ELECTRICAL LIFE: 10,000 make-and-break cycles at full load. CONTACT RESISTANCE: Below 10 m Ω typ. initial

@ 2-4 V DC, 100 mA.

INSULATION RESISTANCE: $10^9 \Omega$ min.

DIELECTRIC STRENGTH: 1,000 Vrms min. @ sea level.

OPERATING TEMPERATURE: -30°C to +85°C.

Materials

HOUSING: 6/6 nylon (UL94V-2), black. TOP PLATE: 6/6 nylon (UL94V-2), black.

ACTUATOR: Glass filled polyester (UL94V-0), '01 and 02' styles, black (standard); '12, 13 and 14' styles, red (standard).

CONTACTS: Copper, silver plated. TERMINALS: Copper, silver plated.

CONTACT SPRING: Music wire or stainless steel.

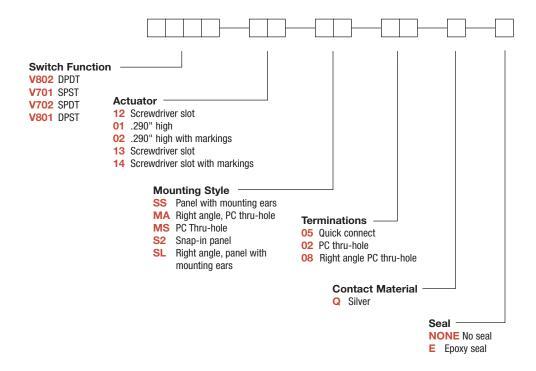
TERMINAL SEAL: Epoxy.

NOTE: Any models supplied with Q, B or G contact material are RoHS compliant.

NOTE: Specifications and materials listed above are for switches with standard options. For information on specific and custom switches, consult Customer Service Center.

Build-A-Switch

To order, simply select desired option from each category and place in the appropriate box. Available options are shown and described on pages I–34 through I–36. For additional options not shown in catalog, consult Customer Service Center.





Dimensions are shown: Inches (mm) Specifications and dimensions subject to change

Power & Line Voltage Select Slide Switches

SWITCH FUNCTION

NO. POLES	MODEL NO.	SWITCH FUNCTION	SCHEMATIC	AVAILABLE MOUNTING STYLES
SP	V701	SPST	1A 1	ALL
	V702	SPDT	1A 1 1B	ALL

NO. POLES MODEL SWITCH MOUNTING FUNCTION SCHEMATIC STYLES V801 DPST ALL DP 1B 4 V802 DPDT ALL



with all options.

Contacts make on side actuator thrown.

ACTUATOR

SCREWDRIVER SLOT WITH MARKING

01 .290" HIGH

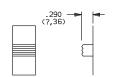
02 .290" HIGH WITH MARKINGS SCREWDRIVER SLOT NO MARKING

SCREWDRIVER SLOT WITH MARKINGS

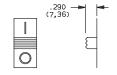
230V

115V-230V markings (std.).

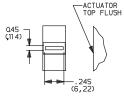
Actuator color is red with white



Actuator color is black.



markings are reversed on V702 and V802 models. Actuator color is black with white markings (std.).



Actuator color is red.



Markings are reversed on V702 and V802 models. Actuator color is red with actuator markings white markings (std.).



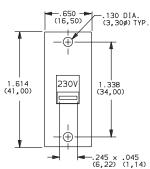
Note: Orientation of and terminals.

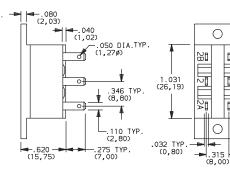
MOUNTING STYLE

PANEL WITH MOUNTING EARS



DPDT





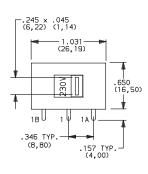
PANEL MOUNTING —.325 ↓ ^(8,26) . 410 (10, 40) -.140 DIA. (3,56ø) TYP.

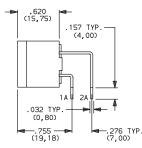
> AVAILABLE WITH: Models: All. Terminations: 02 and 05

RIGHT ANGLE, PC THRU-HOLE



V80212MA08Q Horizontal Actuation





(1,27).110 TYP.

AVAILABLE WITH:

Models: All Terminations: 08

PC MOUNTING

PC mount, side actuated. For mounting information, see TERMINATIONS section, page I-36.





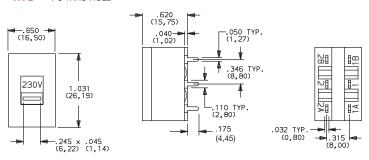
Dimensions are shown: Inch (mm) Specifications and dimensions subject to change



V Series Power & Line Voltage Select Slide Switches

MOUNTING STYLE ------

MS PC THRU-HOLE



AVAILABLE WITH:

All models with 02 terminations

PC MOUNTING

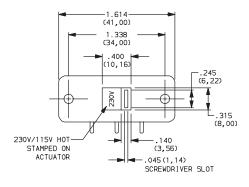
PC mount, top actuated. For mounting information, see TERMINATIONS section, page I-36.



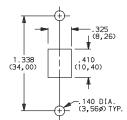
V80212MS02Q

DPDT

SL RIGHT ANGLE PANEL WITH MOUNTING EARS



PANEL MOUNTING

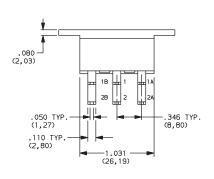


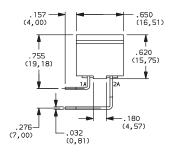
AVAILABLE WITH:

All models with 08 terminations

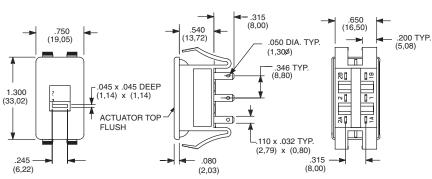


V80213SL08Q Horizontal Actuation **DPDT**

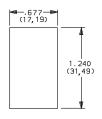




S2 SNAP-IN PANEL MOUNT



PANEL MOUNTING



Panel thickness: .020 -. 200 THK.

.020 -.200 THK. (0,50)(5,08)

AVAILABLE WITH:

All models with 02 & 05 terminations



V80212S205Q

DPDT



Third Angle Projection

Dimensions are shown: Inches (mm) Specifications and dimensions subject to change

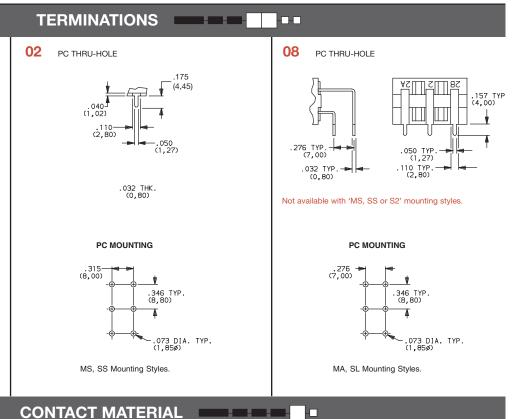


Power & Line Voltage Select Slide Switches

05 QUICK CONNECT Fits .110 in. quick connector.

OPTION CODE

Q




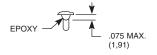
CONTACT	RATINGS			
MATERIAL				
SILVER ¹	POWER	10 GPA @ 125 V AC 50/60 Hz T85; 5 GPA @ 250 V AC 50/60 Hz T85; 2 (0.5)A @ 250 VAC 50/60 Hz T85; 4RA @ 30 VDC T85		

^{*} Note: See Technical Data section of this catalog for RoHS compliant and compatible definitions and specifications.

c N us 45 with all options.

NOTE: Any models supplied with Q contact material are RoHS compliant.







¹ CONTACTS & TERMINALS: Copper, silver plated (standard with all termination options).

Mouser Electronics

Authorized Distributor

Click to View Pricing, Inventory, Delivery & Lifecycle Information:

C&K Components:

 V80212SS05Q
 V80213S205Q
 V70212MS02Q
 V80212MS02Q
 V80213SS05Q
 V80214SS05Q
 V80212S205Q

 V70213SS05Q
 V70201MS02Q
 V80214S205QE
 V80202SS05Q
 V70114MA08Q
 V70213MA08Q
 V80102MS02QE

 V80102MS02Q
 V80202MS02QE
 V70214MA08Q
 V80212SL08Q
 V80213SL08Q
 V70212S205QE
 V80112MA08Q

 V70114MS02Q
 V70213S205Q
 V80114S205QE
 V80102SS05Q
 V70212S205Q
 V80212S205QE
 V70201MS02QE

 V80202MS02Q
 V80213MA08QE
 V70112S205QE
 V80214SS05QE
 V70214S205Q
 V80212MA08Q
 V70213MS02Q

 V80201MS02Q
 V80214MS02QE
 V80212SS05QE
 V80202MA08Q
 V70212MA08Q
 V80214MA08Q

 V70214S205QE
 V80213MS02QE